O X - 8 3 0



Compact Industrial Laser Scanner

The QX-830 laser scanner combines flexible connectivity with high performance decoding capabilities to reliably read 1D barcodes in almost any automation environment. In addition to the Quick Connect System and X-Mode Technology, the QX-830 features IP54 industrial sealing and optional embedded Ethernet protocols.

High performance, simple connectivity, and the highest quality enclosure make the QX-830 an ideal laser scanner for any industrial application.

QX-830: At a Glance

- · Scans/second: 300 to 1400
- Read Range: 1 to 30" (25 to 762 mm)
- Optional Embedded Ethernet TCP/IP & EtherNet/IP
- · IP54 Enclosure



ESP® Easy Setup Program: Single-point software solution provides quick and easy setup and configuration of all Microscan readers.



EZ Button: This performs reader setup and configuration with no computer required.



Visible Indicators: Performance indicators include "good read" green flash and LEDs.



QX Platform: Quick Connect system and X-Mode technology combine to provide simple connectivity, networking, and high performance decoding.

For more information on this product, visit www.microscan.com.

QX-830: Available Codes

Linear



Stacked

MicroPDF







Quick Connect System

- M12 connectors and cordsets
- ·Plug and play setup
- Single or multi-scanner solutions

X-Mode Technology

- Decodes damaged, poorly printed, or misaligned codes
- Ensures high read rates and throughput

High Performance

Aggressive decoding capabilities allow reliable reading of barcodes out to 30" (762 mm), at up to a 10" (254 mm) beam width.

Real-time Feedback

Visible LED indicators on the side of the scanner and a "good read" green flash projecting from the front window provide confirmation of the scanner's performance. The green flash is visible within a complete 360 degree radius from the scanner.

Ethernet Protocols

The QX-830 includes optional embedded Ethernet TCP/ IP and EtherNet/IP for high speed communication.

Flexibility

The compact size of the QX-830 allows flexible positioning for a variety of applications.

Application Examples

- · Any industrial environment from light to heavy duty
- · Conveyor lines
- Packaging and sortation
- · Electronics production
- · Embedded within machinery

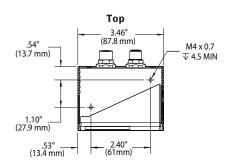


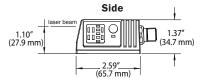
QX-830 COMPACT INDUSTRIAL LASER SCANNER

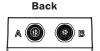
SPECIFICATIONS AND OPTIONS

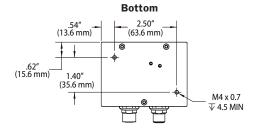
MECHANICAL

Depth: 2.59" (66 mm) **Width:** 3.47" (88 mm) Height: 1.38" (35 mm) Weight: 7.5 oz. (212 g)









ENVIRONMENTAL

Enclosure: Die-cast aluminum, IP54 rated Operating Temperature: 0° to 50° C

(32° to 122° F)

Storage Temperature: -50° to 75° C

(-58° to 167° F)

Humidity: Up to 90% (non-condensing)

EMISSIONS

Heavy Industrial: EN 61000-6-2:2005 Radiated Emissions: EN 55022:2006

Class B 30-1000 MHz

Conducted Emissions: EN 55022:2006

Class B .15-30 MHz

COMMUNICATION INTERFACE

Interface: RS-232/422/485 or Ethernet

SYMBOLOGIES

Standard: Code 39, Codabar, Code 93, Interleaved 2 of 5, Code 128, PDF417, Micro PDF417, Pharmacode, UPC, GS1 Databar Applications Standard: UCC/EAN-128, AIAG

LASER LIGHT

655 nm nominal

Type: Laser diode Output Wavelength:



Operating Life: 50,000 hours @ 25° C Safety Class: Visible laser: Class 2

READ RANGES¹

LOW DENSITY RANGE DATA

ı	Narrow-bar-width	Read Range
ı	.0075" (0.191 mm)	10 to 12" (254 to 305 mm)
ı	.010" (0.254 mm)	7 to 16" (178 to 406 mm)
ı	.015" (0.381 mm)	6 to 19" (152 to 483 mm)
ı	.020" (0.508 mm)	5 to 22" (127 to 558 mm)
ı	.040" (1.02 mm)	4 to 30" (102 to 762 mm)

MEDIUM DENSITY RANGE DATA

.0075" (0.191 mm)	2.5 to 5.5" (64 to 140 mm)
.010" (0.254 mm)	1.5 to 7.0" (38 to 178 mm)
.015" (0.381 mm)	1.5 to 8.5" (38 to 216 mm)
.020" (0.508 mm)	1.5 to 11" (38 to 280 mm)
.030" (0.762 mm)	1.0 to 12" (25 to 304 mm)

HIGH DENSITY RANGE DATA

.0033" (0.084 mm)	Call Microscan
.005" (0.127 mm)	4 to 5.0" (102 to 127 mm)
.0075" (.0191 mm)	3.5 to 6.75" (89 to 171 mm)
.010" (0.254 mm)	3.25 to 8" (82 to 203 mm)
.015" (0.381 mm)	3.25 to 9" (82 to 228 mm)

Ranges based on a Grade A, Code 39 label, at 500 scans per second.

SCANNING PARAMETERS

Mirror Type: Rotating, 10-faceted Optional Raster Mirror Image: 10 raster scan lines over a 2° arc (or 0.500" raster height at 8" [203 mm] distance)

Scan Rate: Adjustable from 300 to 1400 scans/sec; default is 500 scans/sec Scan Width Angle: Typically 60° Pitch: ±50° max. Skew: ±40° max.

Label Contrast: 25% min. absolute dark to light differential at 655 nm wavelength

PROTOCOLS

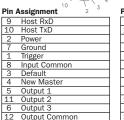
Point-to-Point, Point-to-Point w/RTS/CTS, Point-to-Point w/XON/XOFF, Point-to-Point w/RTS/CTS & XON/XOFF, Multidrop, Daisy Chain, User-Defined Multidrop, Ethernet TCP/IP, EtherNet/IP

PIN ASSIGNMENTS **CONNECTOR A**

M12 12-pin plug:

CONNECTOR B M12 12-pin socket:





ETHERNET CONFIGURATION **CONNECTOR B** M12 8-pin socket



Pin Assignment 2		
9	TxD/RTS	
10	RxD/CTS	
2	Power	
7	Ground	
1	Trigger	
8	Input Common	
3	Terminated	
4	Input 1	
5	422/485 TxD (+)	
11	422/485 TxD (-)	
6	422/485 RxD (+)	
12	422/485 RxD (-)	

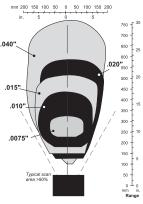
1	Terminated
2	Terminated
3	Terminated
4	TX (-)
5	RX (+)
6	TX (+)
7	Terminated
8	RX (-)

Pin Assignment

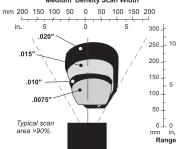
FLECTRICAL

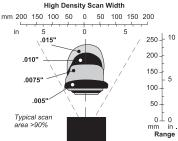
Power Requirement: 10-28 VDC, 200 mV p-p max ripple, 180mA at 24 VDC (typ.)

Low Density Scan Width



Medium Density Scan Width





Note: Data subject to change.

DISCRETE I/O

Input 1: (Trigger/New Master): Optoisolated, 4.5-28V rated, (13 mA at 24 VDC) New Master is (-) to signal ground

Outputs (1, 2 & 3): Optoisolated, 1–28V rated, (I $_{\rm CE}$ <100 mA at 24 VDC, current limited by user)

QMS CERTIFICATION

www.microscan.com/quality

©2017 Microscan Systems, Inc. SP003L-EN-0217 Performance data is determined using high quality Grade A symbols per ISO/IEC 15415 and ISO/IEC 15416 in a 25° C environment, For application-specific results, testing should be performed with symbols used in the actual application. Microscan Applications Engineering is available to assist with evaluations. Results may vary depending on symbol quality. Warranty-For current warranty information on this product,



www.microscan.com

ease visit www.microscan.com/warranty.